

Switchmode/High Frequency Toroidal Inductor

FIT44-2

Description:

The FIT44-2 toroidal inductor is specifically designed to minimize transients. It stores energy and therefore, conditions the output signal by leveling the current waveform providing a more stable current supply. Generally used in high frequency circuits, its standard design provides an economical solution in differential mode applications or as an output inductor.

Electrical Specifications (@25C):

Min. Induc	tance (µH)	Rated	Max
No Bias	At Bias	DC Amps	DCR (mΩ)
14.75	9.82	3.4	30.7

Note: No Bias inductance measured at .25V, 10KHZ.

Dimensions:

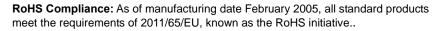
Α	В	С	D	Е	F	G
.625	.350	.700	.250	.350	.125	.022±.003

Units: In inches

Weight: .008 lbs.

Technical Notes:

- 1. Nominal inductance values are typically 10% higher than minimal rating.
- 2. Biased inductance measured at rated DC amps.
- Operation at rated current yields approximately 40°C temperature rise over 20°C ambient.

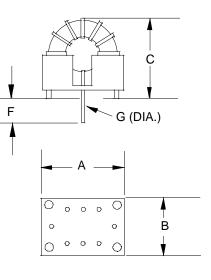


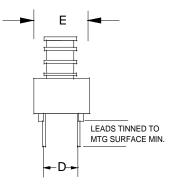
* Upon printing, this document is considered "uncontrolled". Please contact Triad Magnetics' website for the most current version.

Web: www.TriadMagnetics.com Phone 951-277-0757 Fax 951-277-2757

460 Harley Knox Blvd. Perris, California 92571







Publish Date: December 4, 2013